

Education data set highlights - 2020-21 academic year

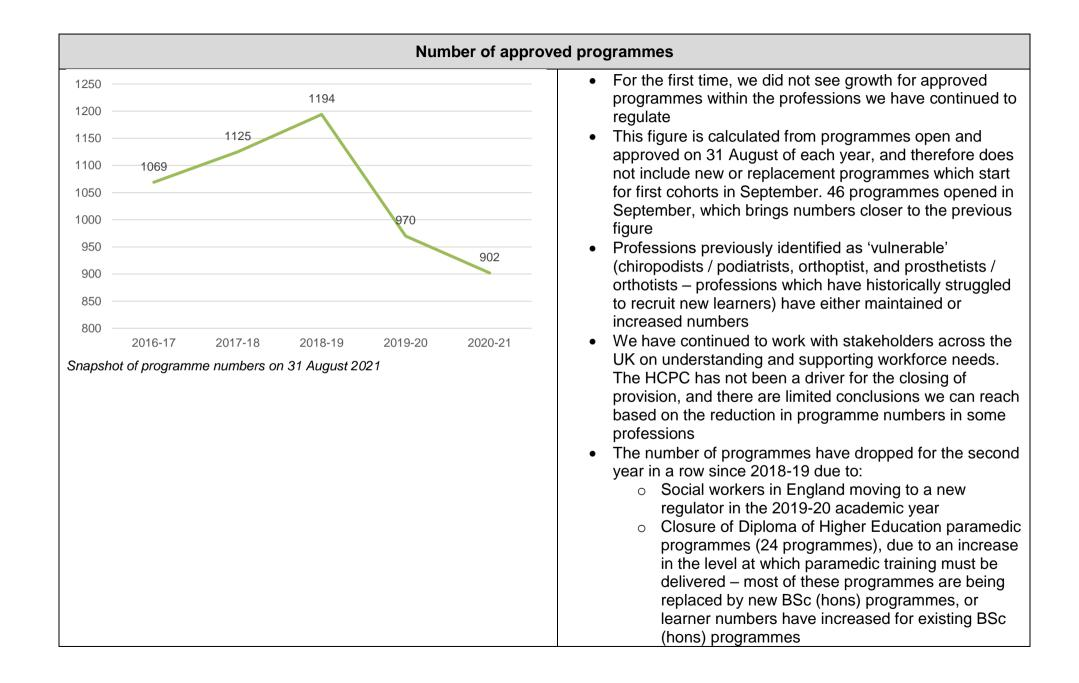
In this period, we ran two quality assurance models, our longstanding model which was in place with few changes for around 15 years, and the pilot of our new quality assurance model. This data primarily relates to the application of the previous (or legacy) model, which was discontinued at the end of the 2020-21 academic year, and replaced by the new model.

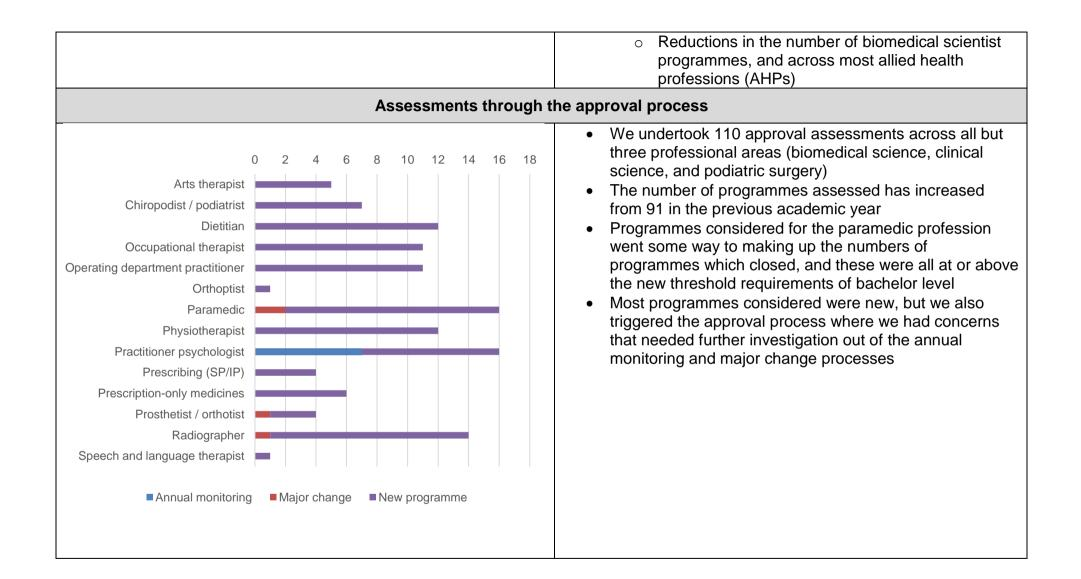
This report provides highlights from the data set produced, focusing on time and quality wherever possible. We have provided commentary to explore and explain the data presented, and a full set of data through the appendix.

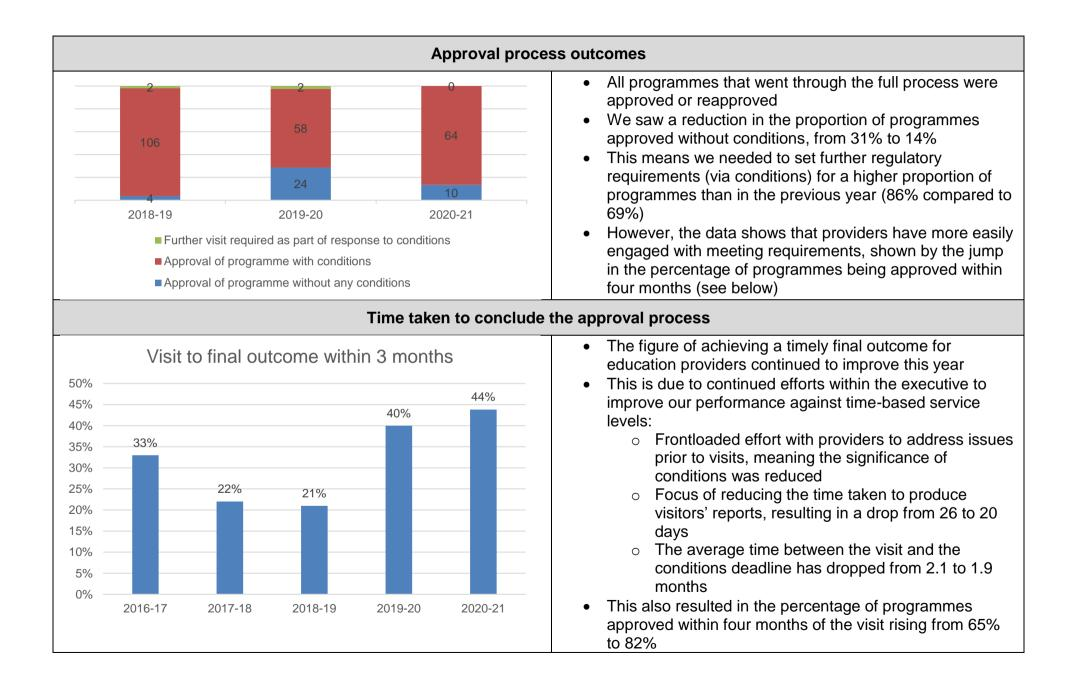
Conclusions drawn from the data are limited, due to the discontinuation of the legacy model. The new model functions in a very different way, and so there is no need to draw out improvements and developments to the legacy model. Where they are relevant, we have picked out learning for the new model, and will consider this through ongoing model development.

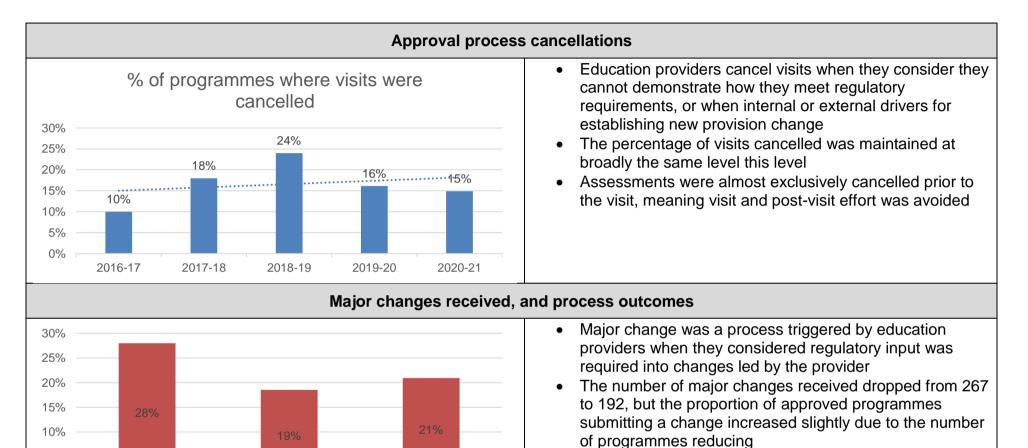
Contents

Number of approved programmes	2
Assessments through the approval process	3
Approval process outcomes	
Time taken to conclude the approval process	4
Approval process cancellations	5
Major changes received, and process outcomes	5
Time taken to conclude the major change process	6
Annual monitoring	7
Concerns	7









2020-21

5%

0%

2018-19

2019-20

% of programmes submitting changes for review

-Changes requiring an approval visit

- We saw small reductions of major changes in many areas of practice but increases within:
 - Prescribing (16%) due to continued expansion of prescribing programmes to further professions
 - Paramedic (8%) due to changes resulting from the increase in threshold level of qualification for the profession, and higher and degree apprenticeship programmes
 - Dietitian (6%) Due to higher and degree apprenticeship programmes

